# Amundi MSCI Europe Small Cap ESG Broad Transition UCITS ETF Dist

# EQUITY

#### Key Information (Source: Amundi)

Net Asset Value (NAV) : 55.14 ( EUR ) NAV and AUM as of : 30/05/2025 Assets Under Management (AUM) : 172.49 ( million EUR ) ISIN code : LU2572257470 Replication type : Physical Benchmark : 100% MSCI EUROPE SMALL CAP ESG BROAD CTB SELECT NET RETURN INDEX

#### **Objective and Investment Policy**

The objective of this Sub-Fund is to track the performance of MSCI Europe Small Cap ESG Broad CTB Select Index ("the Index"), and to minimize the tracking error between the net asset value of the sub-fund and the performance of the Index. The Sub-Fund aims to achieve a level of tracking error of the Sub-Fund and its index that will not normally exceed 1%.

FACTSHEET

Marketing Communication

31/05/2025

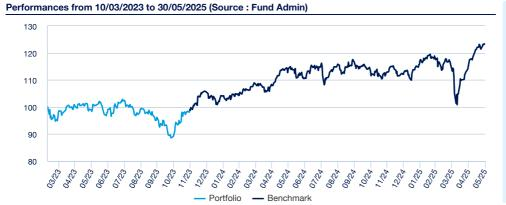
## Risk Indicator (Source : Fund Admin)



The risk indicator assumes you keep the product for 5 years.

The summary risk indicator is a guide to the level of risk of this product compared to other products. It shows how likely it is that the product will lose money because of movement in the markets or because we are not able to pay you.

## Returns (Source: Fund Admin) - Past performance does not predict future returns



#### **Risk indicators (Source: Fund Admin)**

	1 year	3 years	Inception to date *
Portfolio volatility	15.61%	-	14.94%
Benchmark volatility	15.61%	-	14.94%
Ex-post Tracking Error	0.10%	-	0.11%
Sharpe ratio	0.30	-	0.43

\* Volatility is a statistical indicator that measures an asset's variations around its average value. For example, market variations of +/- 1.5% per day correspond to a volatility of 25% per year. The higher the volatility, the higher the risk. The Tracking Error indicator measures the performance's difference between the fund and the benchmark

## Cumulative returns\* (Source: Fund Admin)

	YTD	1 month	3 months	1 year	3 years	5 years	Since
Since	31/12/2024	30/04/2025	28/02/2025	31/05/2024	-	-	10/03/2023
Portfolio	9.39%	6.93%	4.98%	7.89%	-	-	23.34%
Benchmark	9.31%	6.83%	4.92%	7.78%	-	-	23.13%
Spread	0.08%	0.10%	0.06%	0.11%	-	-	0.21%

#### Calendar year performance\* (Source: Fund Admin)

	2024	2023	2022	2021	2020
Portfolio	6.72%	-	-	-	-
Benchmark	6.68%	-	-	-	-
Spread	0.04%	-	-	-	-

\* Source : Amundi. The above cover complete periods of 12 months for each calendar year. Past performance is no predictor of current and future results and does not guarantee future yield. Any losses or gains do not take into consideration any costs, commissions and fees incurred by the investor in the issue and buyout of the shares (e.g. taxes, brokerage fees or other commissions deducted by the financial intermediary). If performance is calculated in a currency other than the euro, any losses or gains generated can thereby be affected by exchange rate fluctuations (both upward and downward). The discrepancy accounts for the performance difference between the portfolio and the index.



# EQUITY

## Meet the Team



Lionel Brafman Head of the Index & Multistrategies team



Salah Benaissa Portfolio manager



Pierre Navarre

Co-Portfolio Manager

## Index Data (Source : Amundi)

#### **Description of the Index**

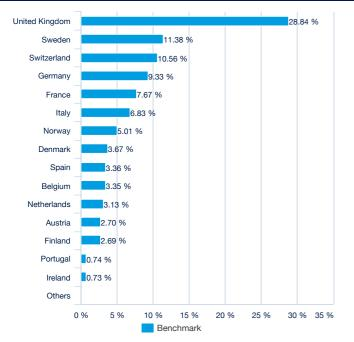
MSCI Europe Small Cap ESG Broad CTB Select Index is an equity index based on the MSCI Europe Small Cap Index (the "Parent Index") representative of small-cap securities across developed markets countries in Europe. The Index excludes companies whose products have negative social or environmental impacts, while overweighting companies with a strong MSCI ESG Score. Additionally, the Index aims to represent the performance of a strategy that reweights securities based upon the opportunities and risks associated with the climate transition to meet the EU Climate Transition Benchmark (EU CTB) regulation minimum requirements.

#### Information (Source: Amundi)

Asset class : Equity Exposure : Europe Benchmark index currency : EUR

Holdings : 800

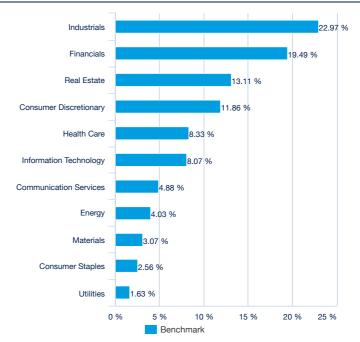
# Geographical breakdown (Source: Amundi)



## Top 10 benchmark holdings (source : Amundi)

	% of assets (Index)
BAWAG GROUP AG	1.16%
DIPLOMA PLC	1.08%
BELIMO HOLDING AG-REG	1.01%
IMI PLC	0.97%
PSP SWISS PROPERTY	0.88%
GAZTRANSPORT ET TECHNIGAZ SA	0.84%
FLUGHAFEN ZUERICH REG	0.78%
HENSOLDT AG	0.76%
HOWDEN JOINERY GRP	0.73%
ROTORK PLC	0.71%
Total	8.91%

#### Benchmark Sector breakdown (source : Amundi)





 Marketing Communicatio

# EQUITY

# Principal characteristics (Source : Amundi)

Fund structure	SICAV under Luxembourg law
UCITS compliant	UCITS
Management Company	Amundi Luxembourg SA
Administrator	CACEIS Bank, Luxembourg Branch
Custodian	CACEIS Bank, Luxembourg Branch
Independent auditor	PRICEWATERHOUSECOOPERS LUXEMBOURG
Share-class inception date	10/03/2023
Date of the first NAV	10/03/2023
Share-class reference currency	EUR
Classification	-
Type of shares	Distribution
ISIN code	LU2572257470
Minimum investment to the secondary market	1 Share(s)
Frequency of NAV calculation	Daily
Management fees and other administrative or operating costs	0.23%
Minimum recommended investment period	5 years
Fiscal year end	September
Primary Market Maker	BNP Paribas

# Listing data (source : Amundi)

Place	Hours	CCY	Mnemo	Bloomberg Ticker	Bloomberg iNAV	Reuters RIC	Reuters iNAV
Deutsche Börse	-	EUR	X026	X026 GY	CNAVCUDE	X026.DE	X026EURINAV=SOLA

# Contact

ETF Sales contact		ETF Capital Markets contact		
Germany & Austria +49 (0) &   Italy +39 02 0   Switzerland (German) +41 44 5   Switzerland (French) +41 22 3   United Kingdom +44 (0) 2	+33 (0)1 76 32 65 76 +49 (0) 800 111 1928 +39 02 0065 2965 +41 44 588 99 36	Téléphone Bloomberg IB Chat ETF Market Makers contact	+33 (0)1 76 32 19 93 Capital Markets Amundi ETF Capital Markets Amundi HK ETF	
	+41 22 316 01 51 +44 (0) 20 7 074 9598 +44 (0) 800 260 5644	BNP Paribas Kepler Cheuvreux	+33 (0)1 40 14 60 01 +33 (0)1 53 65 35 25	
Netherlands +31 20 794 04 79   Nordic countries +46 8 5348 2271		Amundi contact		
Hong Kong +65 6	+65 64 39 93 50 +34 914 36 72 45	<b>Amundi ETF</b> 90 bd Pasteur CS 21564 75 730 Paris Cedex 15 - France		



Hotline : +33 (0)1 76 32 47 74 info-etf@amundi.com

# EQUITY

## **Index Providers**

THE SUB-FUND IS NOT SPONSORED, ENDORSED, SOLD OR PROMOTED BY MSCI INC. ("MSCI"), ANY OF ITS AFFILIATES, ANY OF ITS INFORMATION PROVIDERS OR ANY THIRD PARTY INVOLVED IN, OR RELATED TO, COMPILING OR CREATING ANY MSCI INDEX (COLLECTIVELY, THE "MSCI PARTIES"). THE MSCI INDICES ARE THE EXCLUSIVE PROPERTY OF MSCI AND ARE SERVICE MARKS OF MSCI ON ITS AFFILIATES. THE MSCI INDICES HAVE BEEN LICENSED FOR USE FOR CERTAIN PURPOSES BY AMUNDI. NONE OF THE MSCI PARTIES MAKES ANY REPRESENTATION OR WARRANTY, EXPRESS OR IMPLIED, TO THE ISSUER OR OWNERS OF THIS SUB-FUND OR ANY OTHER PERSON OR ENTITY REGARDING THE ADVISABILITY OF INVESTING IN SUBFUNDS GENERALLY OR IN THIS PARTICULAR SUB-FUND OR THE ABILITY OF ANY MSCI INDEX TO TRACK CORRESPONDING STOCK MARKET PERFORMANCE. MSCI OR ITS AFFILIATES ARE THE LICENSORS OF CERTAIN TRADEMARKS, SERVICE MARKS AND THADE NAMES AND OF THE MSCI INDICES WHICH ARE DETERMINED, COMPOSED AND CALCULATED BY MSCI WITHOUT REGARD TO AMUNDI OR THIS SUB-FUND OR THADE NAMES AND OT THE PERSON OR ENTITY INTOCONSIDERATION IN DETERMINING, COMPOSING OR CALCULATING THE MSCI INDICES. NONE OF THE MSCI PARTIES IS RESPONSIBLE FOR OR HAS PARTICIPATED IN DETERMINATION OF THE INNING, COMPOSING OR CALCULATING THE MSCI INDICES. NONE OF THE MSCI PARTIES HAS ANY OBLIGATION TO TAKE THE NEEDS OF THE SUB-FUND TO BE ISSUED OR IN THE DETERMINATION OR CALCULATION OF THE EQUATION BY OR THE CONSIDERATION IN DETERMINING, COMPOSING OR CALCULATING THE MSCI INDICES. NONE OF THE MSCI PARTIES HAS ANY OBLIGATION OF THE EQUATION BY OR THE CONSIDERATION INTO WHICH THIS SUB-FUND IS REDEEMABLE. FURTHERMORE, NONE OF THE MSCI PARTIES HAS ANY OBLIGATION OF THE EQUATION BY OR THE CONSIDERATION INTO WHICH THIS SUB-FUND OR ANY OTHER PERSON OR ENTITY INFORMATION FOR INCLUSION IN OR FOR USE IN THE CALCULATION OF THE MSCI INDICES FROM SOURCES THAT MSCI CONSIDERS RELIABLE, NONE OF THE MSCI PARTIES WARRANTS OR GUARANTES STEP EFSON OR ENTITY IN CONNECTION WITH THE ADMINISTRATION, MARKETING OR OFFERING OF THIS SUB-FUND. ALTHOUGH MSCI SHALL OBT

## Important information

This document is provided for information purposes only and does not constitute a recommendation, a solicitation, an offer, advice or an invitation to purchase or sell any units or shares of the fund (FCP), collective employee fund (FCPE), SICAV, SICAV sub-fund or SICAV investing primarily in real estate (SPPICAV) (collectively, "the Funds") described herein and should in no case be interpreted as such. This document is not a contract or commitment of any form. Information contained in this document may be altered without notice. The management company accepts no liability whatsoever, whether direct or indirect, that may arise from the use of information contained in this document. The information contained in this document is disclosed to you on a confidential basis and shall not be copied, reproduced, modified, translated or distributed without the prior written approval of the management company, to any third person or entity in any country or jurisdiction which would subject the management company or any of the funds, to any registration requirements within these jurisdictions or where it might be considered as unlawful. Not all of the funds are systematically registered in all jurisdictions of all investors. Investment involves risk. The past performances shown in this document, and simulations based on these, do not guarantee future results, nor are they reliable indicators of future performance. The value of an investment in units or shares of the funds may fluctuate according to market conditions and cause the value of an investment in units or shares of the capital originally invested. All potential investors in the funds are advised to ascertain whether such an investment is compatible with the laws to which they are subject and the tax implications of such an investment prior to investing, and to familiarise themselves with the legal documents in force for each fund. Concerning mandates, this document is a part of the periodic statement of the transactions of your portfolio. Unless stated otherwise,

This document is designed exclusively for institutional, professional, qualified or sophisticated investors and distributors. It is not meant for the general public or private clients of any jurisdiction or those qualified as 'US Persons'. Approved investors in regard to the European Union are those which are defined as "Professional" investors in Directive 2004/39/EC of 21 April 2004 "MiFID" or, as the case may be, as defined under each local legislation and, insofar as the offer in Switzerland is concerned, "qualified investors" as set forth in the federal Law on Collective Investments (LPCC), the Ordinance on collective investments of 22 November 2006 (OPCC) and the FINMA 08/8 Circular regarding the legislation on collective investments of 20 November 2008. This document shall not, under any circumstance, be sent within the European Union to non "Professional" investors as defined by the MFI or under each local legislation, or in Switzerland to those investors which are not defined as "qualified investors" in the applicable law and regulations.

